E5 SERIES

Enclosure Lock for NEMA Metal Traffic Control Boxes CR Keyway with Key #2 GR Keyway with Key #401 As installed on inside of metal cabinet door.



E5D SPECIFICATIONS

Type: Enclosure lock for NEMA-style traffic control boxes Retrofits: CCL A55481. Note: CCL A15481 is with solid brass construction. Olympus E5 Series is with zinc die cast cylinder, lock housing and bolt.

For material thickness: 7/8" Barrel diameter: 7/8" Material: Zinc die cast Finish: US3 Polished Brass

Handing: Right-hand standard. For left-hand, lock can be

rotated 180 degrees.

KEYING INFORMATION

Stock keying CR keyway: Keyed alike #2
Stock keying GR keyway: Keyed alike #401
Custom keying: Custom keyed alike, keyed different or masterkeyed available.

INCLUDED ACCESSORIES

2 keys per lock



E₅D

Function: Spring loaded latch bolt [square latch], Right-Hand

Item#: E5D-RH-US3-KA2 (keyed alike #2)
Item#: E5D-RH-US3-CUST (custom keyed)

Keyblank: KBCR-5-NP Cut key #2: KBCR-KA2-NP Custom cut key: KBCR-5-CUST Item#: E5DG-RH-US3-KA401 (keyed alike 401)
Item#: E5DG-RH-US3-CUST (custom keyed)

Keyblank: KBGR-5-NP Cut key #2: KBGR-KA401-NP Custom cut key: KBGR-5-CUST

E5L SPECIFICATIONS

Type: Enclosure lock for NEMA-style traffic control boxes Retrofits: CCL 55481. Note: CCL 15481 is with solid brass construction. Olympus E5 Series is with zinc die cast cylinder, lock housing and bolt.

For material thickness: 7/8" Barrel diameter: 7/8" Material: Zinc die cast Finish: US3 Polished Brass

Handing: Right-hand standard. For left-hand, lock can be rotated 180 degrees.

KEYING INFORMATION

Stock keying CR keyway: Keyed alike #2
Stock keying GR keyway: Keyed alike #401
Custom keying: Custom keyed alike, keyed different or masterkeyed available.

INCLUDED ACCESSORIES

2 keys per lock



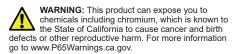
E₅L

Function: Spring loaded latch bolt. Right-Hand.

Item#: E5L-RH-US3-KA2 (keyed alike #2)
Item#: E5L-RH-US3-CUST (custom keyed)
Keyblank: KBCR-5-NP

Keyblank: KBCR-5-NP Cut key #2: KBCR-KA2-NP Custom cut key: KBCR-5-CUST Item#: E5LG-RH-US3-KA401 (keyed alike 401)
Item#: E5LG-RH-US3-CUST (custom keyed)

Keyblank: KBGR-5-NP Cut key #2: KBGR-KA401-NP Custom cut key: KBGR-5-CUST



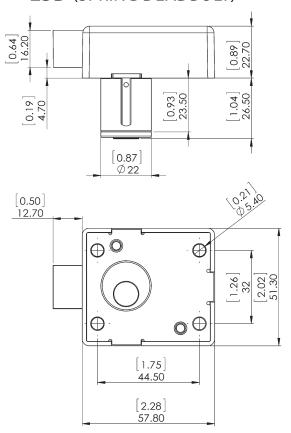


E5 SERIES

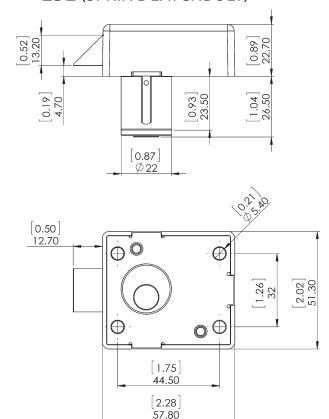
Enclosure Lock for NEMA Metal Traffic Control Boxes CR Keyway with Key #2, GR keyway with Key #401

DIMENSIONS


E5D (SPRING DEADBOLT)




E5L (SPRING LATCHBOLT)



TYPICAL INSTALLATION







As installed on inside of metal cabinet door.

